


MPO polishing with a finishing quality equivalent to that of single fiber connector and a Coredip value of "0"

Final Polishing Film for MPO

ADS-MPO

ADS-MPO is a new generation polishing film that has been improved for MPO connectors to realise a finishing quality equivalent to that of single fiber polish, and also a Coredip value of "0" (convex shape) in multimode fiber.



Ideal for final polishing of MPO connector end face

Polishes MPO connector end face leaving no scratches or dirt. At the same time, its stable polishing power ensures long life.

A multi-mode fiber Coredip value of "0"

Can polish to a convex shape to eliminate dips in the core (Coredip) which particularly affects the optical characteristics (IL/RL) of multi-mode fiber.

Provides a low return loss comparable to single fiber connectors

Realizes a low return loss comparable to single connectors by suppressing subsurface damaged layer to a minimum.

Specifications

Туре	ADS-MPO Final Polishing Film							
Standard Sizes	Disk type : 127mm (5inch)dia. (100 sheets/set) Square type : 140mm (5.5inch) × 140mm (5.5inch) (100 sheets/set)							
Film color	MPO: White semi-transparent ("MPO" is engraved on the periphery of the disk type and in one spot of the square type)							
Base Thickness	75μm (3mil)							
Ferrule	MPO: all types; Material: PPS; Angle: 0deg/8deg							
Compatible Fiber	Multi-mode : OM1, OM2, OM3, OM4, GI50, GI62.5, etc. Single-mode : OS1, OS2, SM, etc.							

Measurement Data: MPO-OM3

3D-Measurement: MAX-QM-B (SUMIX)

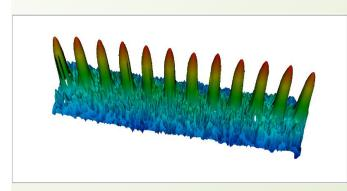
Measurement Parameter	Units	Pass/Fai	l Limits	Measured	Verdict	
	Offics	Min	Max	Value		
Ferrule Radius of Curvature X	mm	-2000.00*	2000.00*	46041.17	PASS	
Ferrule Radius of Curvature Y	mm	5.00		85.09	PASS	
Tilt Angle X	0	-0.2000	0.2000	-0.0682	PASS	
Tilt Angle Y	0	-0.2000	0.2000	-0.1396	PASS	
Dome Height	nm			595 17	N/A	

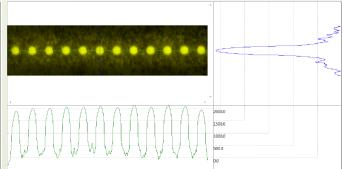
^{* -} Pass value must be less than Min and greater than Max

Measurement Parameter	Units	Pass/Fa	il Limits	Measured	Verdict	
	Onits	Min	Max	Value		
Max-Min	nm			258.28	N/A	
Max Adj Diff	nm			136.93	N/A	
Minus Coplanarity	nm	0.00	250.00	136.35	PASS	
Coplanarity Plane Angle X	•			-0.0866	N/A	

Measurement Parameter Units	Pass/F	ail Limits	Fiber Number / Measured Value / Verdict												
	Units	Min	Max	1	2	3	4	5	6	7	8	9	10	11	12
Height	nm	1000	3500	1641.74	1778.67	1785.68	1834.32	1833.95	1861.69	1840.37	1900.02	1832.38	1891.45	1867.28	1732.23
ROC	mm	1	5	2.47	2.61	2.55	2.50	2.56	2.57	2.85	2.49	2.62	2.63	2.74	2.60
Core Dip	nm	0	100	-159	-144	-157	-156	-155	-157	-130	-157	-151	-153	-135	-149

Coredip: + value = concave; - value = convex






Polisher: ATP-3000 polisher (independent pressurization)

Polish Film Time **Process** Polish Fluid (sec) AAS-GC16A-R140-12 Adhesive 15 1 removal +30 Water AAS-GC03A-R140-12 Flat surface 2 30 polish Water **Protrusion** AAS-RFZZA-140-140 3 240 AMS-EHZZ-1L Polish ADS-MPO-140 Final Polish 4 15 Water

Dimension EASYCHECK EC400K



- * All company names, product names, etc., indicated herein are trademarks or registered trademarks of each respective company.
- X Please understand that all comments and data recorded herein may be subject to change without prior notification.

For more information

http://www.ntt-at.com/product/Polishing_film/



201702A

NTT Advanced Technology Corporation

Optical Products Business Unit

NTT Musashino R&D Center, 3-9-11, Midori-cho, Musashino-shi, Tokyo, 180-0012, Japan

TEL: +81 422 39 8934, FAX: +81 422 39 8935