Optical Connector Cleaner NEOCLEAN-EZ3 User's Manual

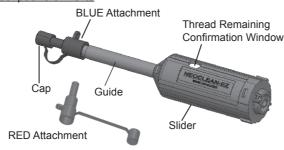
Thank you for choosing the "NEOCLEAN-EZ3" optical connector cleaner. This product is a "pen-shaped" optical connector cleaner that enables you to clean optical connector ferrule end face with a simple, one-push action. Please read this manual carefully to ensure proper use of this equipment.



- •This product is intended for use as a cleaner for optical connector ferrule end face.
- Do not use for any other purposes.

 •Do not use this product for cleaning lens type optical ports (such as transceivers, reception ports for optical measurement equipment, etc.).
- •Do NOT disassemble this product.
- ·Do NOT touch the cleaning thread.
- •Please consign this product to a properly lisensed waste management operator.

1. Names and Descriptions of Parts



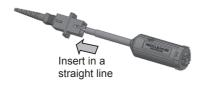
- •Thread Remaining Confirmation Method When the thread has run out, a blue colored tape appears in the Thread Remaining Confirmation Window. One cleaner can be used for approximately 400 times.
- Storage
 Avoid storing in locations with high temperature and humidity.

2. Compatible Connectors

Product Name (Model No.)	Connector	Attachment Color
NEOCLEAN-EZ3[ATC-NE-EZ3]	SC, FC, ST, E2000	BLUE
	SMPTE 304M connector	RED

3. Method of Use

- Cleaning Optical Connector Ferrule End Face Inside an Adaptor
 - ① Remove the attachment and insert the guide straight into the adaptor.
- ② Push in the slider. The cleaning is completed when the push action stops.





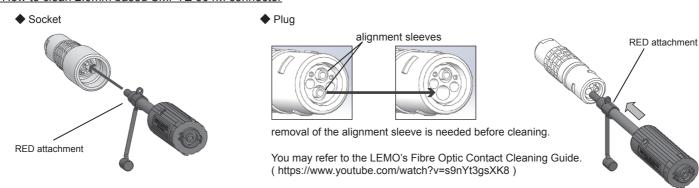
- Cleaning an Optical Connector Plug
 - ① Remove the cap.
- ② Insert the plug into the hole of the tip on the front end.
- ③ Push in the slider. The cleaning is completed when the push action stops.







4. How to clean 2.0mm based SMPTE 304M connector



* NEOCLEAN is a trademark of NTT Advanced Technology Corporation.

Inquiries

NTT Advanced Technology Corporation http://www.ntt-at.com/product/optical_cleaner/

